# DM0009 / DM0010

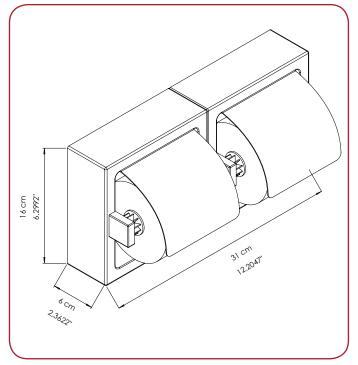
# Wall Mounted Toilet Paper Holders



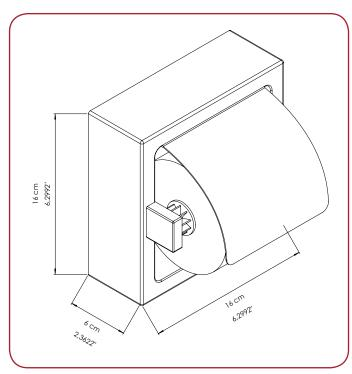
**DM0009** 



**DM0010** 



**DM0009** 



**DM0010** 

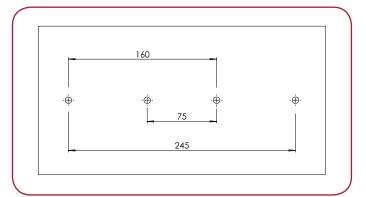
## **GENERAL DESCRIPTION**

- + Wall mounted toilet paper holders made with stainless steel 304 S.S. 0.70 thickness.
- + Available in only one finish (satine)
- + Useful for the public areas
- + It is mounted with four steel 4 mm screws (provided in the box) with their 8 mm plastic plugs (also provided)

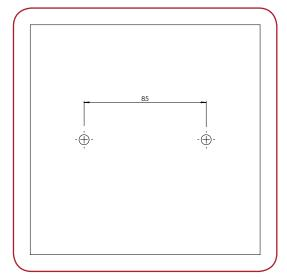
#### **COMPONENTS AND MATERIAL**

- + DM0009 Stainless Steel 304 satine finish
- + DM0010 -Stainless Steel 304 satine finish





#### **DM0009**



**DM0010** 

## **INSTALLATION**

- + First measure out where the lid dispenser will be placed, mark three holes and drill into the wall.
- + Insert the provided wall plugs and screw in the top two screws, leaving a slight gap for the dispenser to slot onto.
- + Open the dispenser lock before mounting the dispenser to the wall.
- + Slot the dispenser onto the two previously fixed screws and then screw final one screw.

#### **MOUNTING TEMPLATE**

Should be minimum 60 cm high from the floor.

# DISPENSER REPLACEMENT REQUIREMENTS AND RECOMMENDATIONS

The following recommendations are intended to provide guidelines on the best possible placement of the dispensers. Because every location a dispenser is to be mounted is different, depending on customer site, physical size limitations, and available space, these recommendations may not always be entirely possible to follow. However, when placing a dispenser installation must meet ADA requirements and should promote ease of use and be in union with its surroundings. Upon installation, the dispenser should be level and the job results professional, presentable and fully functional.

#### **AFTERCARE INSTRUCTIONS**

- + Regular cleaning with a soft cloth will keep the surface of your product looking new. Soapy water can be used to remove stubborn marks. Dont use abrasive or chemical cleaners as these may damage the surface finish over time.
- + Don't expose to sunlight.
- + Don't respond to the product with force against the possibility of damnification, deformation.
- + Don't throw any cigarettes and flammable materials into the product.



PRODUCT CODE DM0010 DM0009



PRODUCT
DIMEN.
16x6x16 cm
31x6x16 cm



CARTON
DIMEN.
55x36x35 cm
73x53x35 cm



CARTON WEIGHT 19 kg 36 kg



INBOX QUANTITY 24 24



PALLET QUANTITY 480

240



GROSS PALLET DIMEN. 80x120x190 cm

80x120x190 cm



GROSS PALLET WEIGHT 395 kg 375 kg

