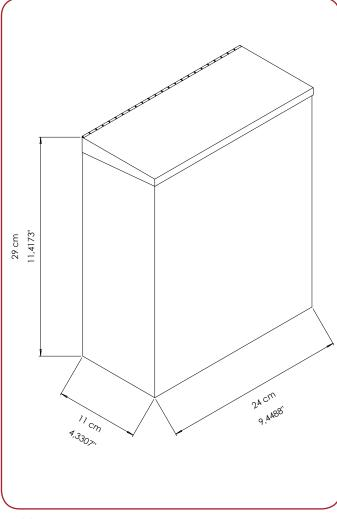
# 0911C / 0911CW / 0911CB / 0911CH Wall Mounted Bins with Lid





0911C









0911CB

0911CH

## **GENERAL DESCRIPTION**

+ Wall mounted bins with lid made with stainless steel

- 304 S.S and 430 S.S. 0.70 mm thickness.
- + Available in four type of finishes

(white, black, bright and satine)

- + Useful for the public areas.
- + Open/Close lid system.

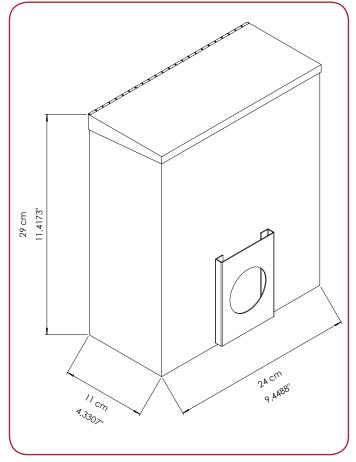
+ It is mounted with two steel 4 mm screws (provided in the box) with their 8 mm plastic plugs (also provided)

+ 0911CH includes stainless steel hyienic bag on the front surface of the bin.

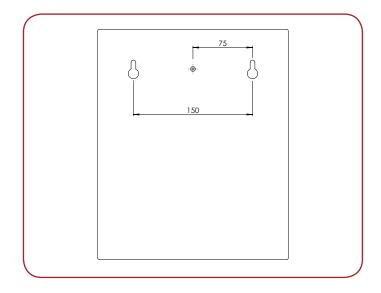
# **COMPONENTS AND MATERIAL**

- + 0911C Stainless Steel 430 satine finish,7 LT
- + 0911CP Stainless Steel 430 bright finish, 7 LT
- + 0911CA Stainless Steel 304 satine finish, 7 LT
- + 0911CAP Stainless Steel 304 bright finish, 7 LT
- + 0911CW Steel, white powder coated, 7 LT
- + 0911CB Steel ,black powder coated, 7 LT
- + 0911CH Stainless Steel 430 satine finish,7 LT





#### 0911CH



#### INSTALLATION

+ First measure out where the lid dispenser will be placed, mark two holes and drill into the wall.

+ Insert the provided wall plugs and screw in the top left one screw, leaving a slight gap for the dispenser to slot onto.

+ Slot the dispenser onto the previously fixed screw and then screw final one screw.

#### **MOUNTING TEMPLATE**

Should be minimum 40 cm high from the floor.

## **DISPENSER REPLACEMENT REQUIREMENTS** AND RECOMMENDATIONS

The following recommendations are intended to provide guidelines on the best possible placement of the dispensers. Because every location a dispenser is to be mounted is different, depending on customer site, physical size limitations, and available space, these recommendations may not always be entirely possible to follow. However, when placing a dispenser installation must meet ADA requirements and should promote ease of use and be in union with its surroundings.Upon installation, the dispenser should be level and the job results professional, presentable and fully functional.

#### **AFTERCARE INSTRUCTIONS**

+ Regular cleaning with a soft cloth will keep the surface of your product looking new. Soapy water can be used to remove stubborn marks. Dont use abrasive or chemical cleaners as thsese may damage the surface finish over time.

- + Don't expose to sunlight.
- + Don't respond to the product with force against the possibility of damnification, deformation.

+ Don't throw any cigarettes and flammable materials into the product.

PRODUCT	
CODE	

LITER PRODUCT

٦IJ

CODE		DIMEN.
0911C	7 L	24x11x29 cm
0911CW	7 L	24x11x29 cm
0911CB	7 L	24x11x29 cm
0911CH	7 L	24x11x29 cm



CARTON

DIMEN.

27x65x30

27x65x30

27x65x30

27x65x30









CARTON	INBOX	PALLET	GROSS PALLET
WEIGHT	QUANTITY	QUANTITY	DIMEN.
7,50 kg	4	140	80x120x225 cm
7,50 kg	4	140	80x120x225 cm
7,50 kg	4	140	80x120x225 cm
7,50 kg	4	140	80x120x225 cm

278 kg 278 kg 278 kg 278 kg



**TECHNICAL DATA SHEET**